
# HPLC TECHNOLOGY



High Performance Liquid Chromatography, or HPLC, is the gold standard method for hemoglobin A1c testing. Using Tosoh's proprietary, non-porous column, our ion-exchange methodology provides chromatographic results in high resolution chromatograms without loss of precision.

Not all HbA1c testing methods are the same. Using the right method gives you confidence in the results you deliver. **Choose wisely. Choose Tosoh.** 

#### **TOSOH BIOSCIENCE**



## CHOOSE WISELY. CHOOSE TOSOH.

The Tosoh Automated Glycohemoglobin Analyzer HLC-723G8 (G8) analyzer offers the laboratory all the features and benefits you need for Hemoglobin A1c testing.

The G8 is an ideal solution for rapid and reliable diabetic monitoring and diagnosis.



\*Available in Lab Automation Model



## **Simplified Operation**

Simple and intuitive user interface requires minimal interaction and maintenance.

Automated start-up and daily maintenance, only requires the push of a button to begin processing samples.

## Precision & Reliability

With less than 2% CVs, provides confidence in the results you deliver.

Precise engineering and a proven record of high meantime between failure of over 300 days translates to constant, reliable performance.

## **Efficiency & Speed**

Equipped with direct primary tube sampling and cap piercing capabilities enables the user to load different sample types and test tube sizes in any order and any rack.

Continuous sample loading enables high throughput and fast results with analysis time of 1.6 minutes.

## **Compact & Flexible**

Small, benchtop footprint that fits into any location.

Flexible platform options are available to meet the increasing demands of every laboratory:

- G8 90 Sample Loader Model
- G8 290 Sample Loader Model
- G8 LA (Line Automation) Model

## **DIABETES**

**Diabetes** is a condition called continuous hyperglycemia where the blood glucose, or blood sugar, levels are too high. The underlying cause is due to the inability of insulin, a hormone produced by the pancreas, to be produced or function effectively in order to regulate blood glucose levels.

### **Types of Diabetes**



## **TYPE 1 DIABETES**Body does not produce enough insulin

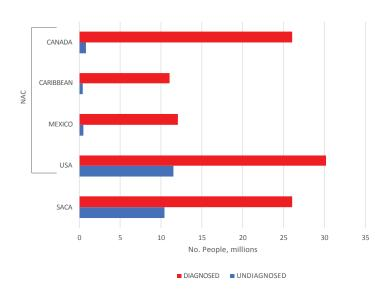


**TYPE 2 DIABETES**Body produces insulin but cannot use it properly



**GESTATIONAL DIABETES**Temporary condition
during pregnancy

#### National Prevalence of Diabetes<sup>1</sup>



- By 2045, diabetes in North America and Caribbean (NAC) and South and Central America (SACA) is expected to increase by 35% and 62% respectively.
- Globally, NAC and SACA are responsible for 52% of diabetes-related healthcare expenditure.

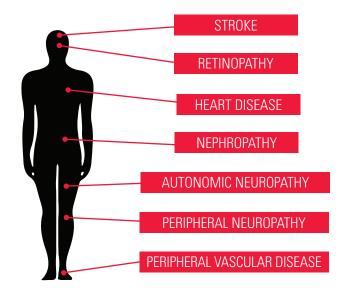
### **Considerations for an A1c Method<sup>2</sup>**

- Specific measurement of A1c
- Precision
- NGSP certified method
- Hemoglobin variant detection when present
- Reduction of interferences

Tosoh's ion-exchange HPLC methodology for HbA1c testing meets performance characteristics by offering:

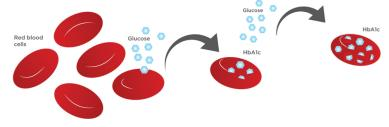
- ✓ Direct determination of stable HbA1c
- ✔ Precision of <2% CV</p>
- Analyzers that are NGSP certified
- ✓ Detection of hemoglobin variants

### **Consequences of Diabetes**



## Importance of HbA1c Testing

Hemoglobin A1c, also known as HbA1c or A1c, is a blood test that measures a person's average blood glucose levels over a period of 1 to 3 months. HbA1c test measures the percentage of a person's glycated hemoglobin, glucose that is bound to the red blood cell, in the bloodstream.

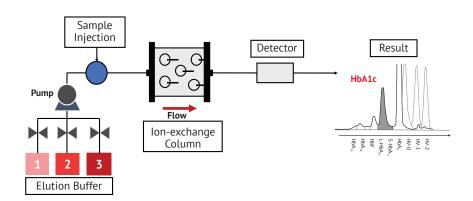


Tosoh's HbA1c test is used in three applications:

- For identifying individuals at risk for developing diabetes
- For aid in diagnosis of diabetes
- For monitoring, management, and follow-up treatment of diabetes

## HIGH PERFORMANCE LIQUID CHROMATOGRAPHY

**High performance liquid chromatography**, or HPLC, is an analytical chemistry technique to separate, identify, and quantify each component in a mixture. In ion-exchange chromatography, the glycated hemoglobin components are separated according to their different electrical charge. As fractions elute, the time it takes



to separate that fraction is called the retention time.

The retention times for each fraction determines the identity of the component.

Tosoh's ion-exchange methodology utilizes a proprietary, in-house developed, non-porous polymer resin column that provides high resolution chromatograms and high efficiency separation without loss of precision. The HbA1c measurement yields direct determination of stable HbA1c through clear separation between labile HbA1c and stable HbA1c by generating a chromatogram that contains key valuable information about the patient including the presence of a hemoglobin variant or hereditary persistence of fetal Hb- a feature unique to the HPLC ion-exchange methodology.

## **HbA1C Method Comparison**<sup>3</sup>

METHOD	ADVANTAGES	DISADVANTAGES	TOSOH SOLUTIONS
ENZYMATIC	High throughput	A1c is only reported as a number     Unable to detect variants	Direct determination of stable HbA1c
IMMUNOASSAY	Multiple assays on one platform	<ul> <li>Extra maintenance needed when running whole blood</li> <li>A1c is just a number</li> <li>Unable to detect variants</li> <li>Low tolerance for high levels of HbF (~10-15%)*</li> </ul>	<ul> <li>Detection of hemoglobin variants D, S, C, and E</li> <li>Presumptive identification of variants D, S, C and E</li> <li>Reportability of HbA1c in the presence of HbAS, HbAC, HbAD and HbAE</li> <li>No interference with A1c results from HbF (up to 25%)</li> </ul>
BORONATE AFFINITY	Chromatography with only 2 peaks: Glycated and non-glycated	<ul> <li>Not suited for high-throughput labs</li> <li>Unable to detect variants</li> <li>Low tolerance for high levels of HbF (~10-15%)*</li> </ul>	
CAPILLARY ELECTROPHORESIS	Multiple capillaries provide multiple results at the same time     Variant detection	<ul> <li>Increased operational steps and maintenance</li> <li>Compromised workflow</li> <li>Results available only in batches</li> <li>Low tolerance for high levels of HbF (~10-15%)*</li> </ul>	<ul> <li>Low maintenance</li> <li>Less number of operational steps for streamlined workflow</li> <li>Line automation friendly</li> <li>No interference with A1c results from HbF (up to 25%)</li> </ul>
TOSOH ION-EXCHANGE HPLC	Tosoh's patented non-porous resin ensures no loss of efficiency in separation of hemoglobin fractions  • Tosoh offers consistently low CV's of less than 2% year over year  • Low maintenance and easy to use  • Direct determination of stable HbA1c and detection of variants  • Reportability of HbA1c in the presence of HbAS, HbAC, HbAD, HbAE and HbF (up to 25%)  • Line automation friendly		

<sup>\*</sup> http://www.ngsp.org/interf.asp

## **FEATURES & BENEFITS**

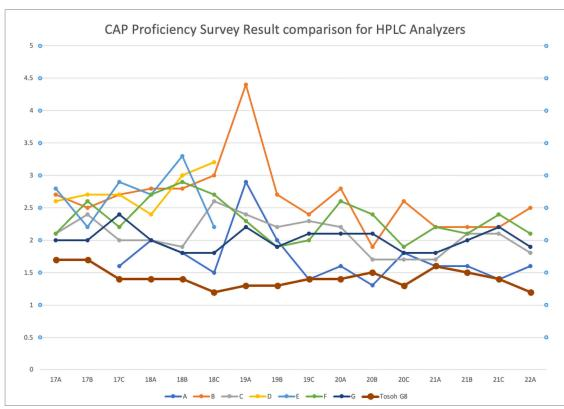
## **Gold Standard Technology**

- Ion-exchange HPLC is the gold standard for HbA1c measurement
- Ion-exchange HPLC was used in the Diabetes Control and Complications Trial, or DCCT, study undertaken in the United States

#### **Accuracy and Precision**

• Less than 2% CV







#### Reliable A1c Results

- Clear separation between labile HbA1c and stable HbA1c
- HbAD, HbAS, and HbAC separated from A0 peak
- Reportability of HbA1c in the presence of HbAS, HbAC, HbAD, HbAE and HbF (up to 25%)
- Reportability of HbA1c in the presence of labile Hb, acetylated Hb, aldehyde Hb and carbamylated Hb

## **Detailed Chromatographic Result**

- Renowned precision, efficiency, and separation
- High resolution chromatograms
- Detailed report showing current calibration and characteristics (retention, percentage, and retention time of each fraction)
- Value of HbA1c %





#### **TECHNICAL SPECIFICATIONS**

Analytes	HbA1c (Sa1c), HbF, HbA1 (Total A1)	
	lon-exchange high performance liquid chromatography	
Principle	Visible two-wavelength absorption	

Sample Requirement Whole blood or diluted blood (K2/K3 EDTA) Sampling Volume Whole blood: 4 µL

Diluted blood: 80 μL

Throughput 1.6 minutes per sample

Data storage On-board memory up to 800 samples

**Main Unit** 

Sampling Cap-piercing of primary sample tubes

Whole Blood Automatic dilution by Hemolysis and Wash solution

in dilution port

Column oven Thermomodule in aluminum block

Column connection Finger-tight type

Detector unit LED colorimetric detector

#### **Sample Loading Units**

Sample loading capacity G8-90SL: 90 samples and one STAT position

G8-290SL: 290 sample and one STAT position

Sample holding 10 samples/rack

Sample vial 12 – 15 mm x 75 – 100 mm primary tubes and Tosoh vials

Barcode specifications NW-7, CODE39, ITF, CODE128. JAN, COOP 2 of 5,

Industrial 2 of 5

#### System control/Data processing

Display & Input Liquid crystal display touch panel

Output Thermal paper (roll paper), USB, LIS or 501RP+

Communication RS-232C serial standard (bi-directional)

Operating temperature  $15-30^{\circ}$  C

Power requirement AC 100 – 240 V, 50/60 Hz, 180 VA

#### **Dimensions/Weight**

90SL Model W 21" (530 mm) x D 20" (515 mm) x H 19" (482 mm)

75 lbs (34.0 kg)

290SL Model W 44" (1120 mm) x D 21" (530 mm) x H 19" (482 mm)

114 lbs (51.5 kg)

LA Model W 21" (530 mm) x D 29" (723 mm) x H 19" (482 mm)

79.4 lbs (36.0 kg)

#### References:

- 1. IDF Diabetes Atlas Eighth Edition 2017
- 2. Hanley T, Signorelli H. Considerations in Choosing Hemoglobin A1c Methods. CLinical Laboratory News. April 1, 2015.
- 3. Yedla N, Kuchay MS, Mithal A. Hemoglobin E disease and glycosylated hemoglobin. Indian J Endocr Metab 2015;19:683-5.

#### For more information, call 1.800.248.6764

Tosoh products are for Prescription use only as In-Vitro Diagnostics

## **TOSOH BIOSCIENCE**

www.tosohbioscience.us



0021560

0021674

0021561

0021562

0021955

0021956

0021957

0021858

0018767

220232

018431US

HLC-723G8 (Main Unit)
G8-LA (Lab Automation)
G8-90SL (90 Sample Loader)
G8-290SL (290 Sample Loader)
TSKgel G8 Variant HSi (Column)
G8 Variant Elution Buffer HSi No. 1
G8 Variant Elution Buffer HSi No. 2
G8 Variant Elution Buffer HSi No. 3
HSi Hemolysis & Wash Solution
Hemoglobin A1c Calibrator Set
Hemoglobin A1c Control

#### HbA1c Calibrator Set



HbA1c Control



Analysis Column



Elution Buffers (Variant Analysis Mode) and Hemolysis & Wash Solutions



